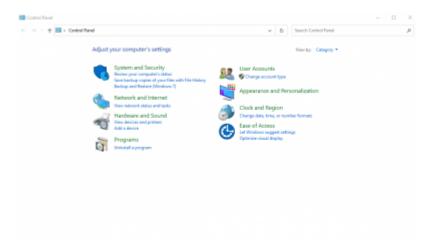
How to Uninstall Firebird

You might want to uninstall firebird because the Servers or the application are not functioning well. You can access our guides on how to install Install Firebird to try to reinstall Firebird again.

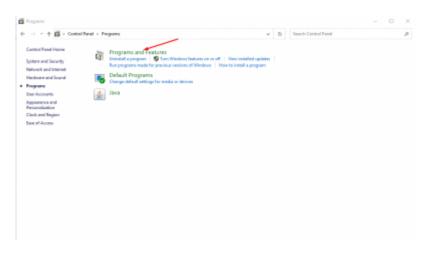
To uninstall Firebird, you can either Uninstall Firebird from the Command Prompt or Uninstall Firebird from the Control Panel.

How to Uninstall Firebird from the Control Panel

To uninstall Firebird, first, open up the Control Panel from the taskbar and select Programs.



Select Programs and Features



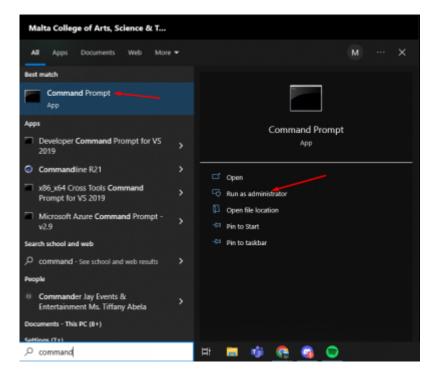
Inside Programs and Features, search for the firebird project file, right-click on it and select uninstall

Last update: 2023/02/04 18:44 01-firebird:01-04-uninstalling-firebird http://ibexpert.com/docu/doku.php?id=01-firebird:01-04-uninstalling-firebird

5 S	Sos TLOMS	Tenion	E	-
8/17/2821 6/25/2826			Ŀ	- 1
8/17/2821 6/25/2826			Ŀ	- 1
8/17/2821 6/25/2826			E	- 1
8/17/2821 6/25/2826			10	- 1
8/17/2821 6/25/2826				
8/17/2821 6/25/2826				
6/25/2020				
	8.01 MR	8.21		
10/7/2820		0.0.309		
7/29/29/20	17.0 MB			
7/16/2020	92.5 MB	1.1.279.0		
18/16/2520		1.0		
1/25/2828	100 MD	482,2016		
12/25/2821	109 MB	2.8.6		
1/16/2925		105.03414.73		
1/25/2023		1.0.23.307		
1/21/2023	101 MR			
10/20/2020	51.5 M0	18.0.04403		
2/29/2921				
9/24/2830				
2/8/2922				
7/17/2820				
2/12/2820				
212/5820	21.8 MB	11.6 1400.336		
* 2 7 7 7 H	24/2830 %/2823 17/2830 17/2830 17/2830 Mpt//howen	294/2829 74.3 MB 9/2022 127 MB 17/2820 17.8 MB 17/2829 41.6 MB 17/2829 28.8 MB	Star 2020 TAL2 MB Star 16.11.57CM 9/2020 1071 MB BLL10.67 17/2020 17.11 MB FLL116.7 17/2020 17.11 MB FLL116.7 17/2020 20.14 MB FLL116.0 17/2020 20.14 MB FLL116.00.036 17/2020 20.14 MB FLL116.00.036 17/2020 20.14 MB FLL116.00.036 10/2020 20.14 MB FLL116.00.036	104/2020 14.21.048 28.191.51.0424 10/2020 127.048 84.121.52 17/2020 121.048 11.21.7402.326 17/2020 121.048 11.01.7402.326 17/2020 121.048 11.01.7402.326 17/2020 28.048 11.01.7402.326 17/2020 28.048 11.01.7402.326 17/2020 28.048 11.01.7402.326

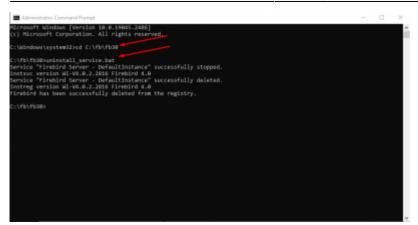
How to Uninstall Firebird from the Command Prompt

Launch the command prompt as administrator from the search bar and then uninstall the Firebird Servers directly from there.



Next, open the file location where your Firebird is installed and inside the command prompt by entering the following command "cd C:\fb\fb30".

Enter the following command "uninstall_service.bat" to uninstall the Firebird Server



From: http://ibexpert.com/docu/ - **IBExpert**

Permanent link: http://ibexpert.com/docu/doku.php?id=01-firebird:01-04-uninstalling-firebird



Last update: 2023/02/04 18:44